# Intelligent Systems: Reasoning and Recognition

# James L. Crowley

ENSIMAG 2 and	MoSIG	M1
Lecture 3		

Winter Semester 2012 8 February 2012

# Planning as Search: BlocksWorld

The Intelligent Agent	2
Planning and Problem Solving	2
Blocks World	
Planning as Search:	8

### The Intelligent Agent

To provide a formal basis for studying intelligence, Nils Nilsson has proposed the Intelligent Agent as a fundamental concept for formalizing intelligence.

The Intelligent Agent has 3 components: (A, B, C)

- A) Actions; The ability to act; A physical body;
- B) Goals. (In French "Buts")
- C) Knowledge; The ability to choose actions to accomplish goals.

The "Intelligent Agent" acts based on the principle of Rationality.

Rational behavior: Actions are chosen to accomplish goals

Nilsson proposed to define intelligence as rationality:

Rational Intelligence: The ability to choose actions to accomplish goals.

An agent is <u>intelligent</u> if it 1) can act, 2) has goals, and 3) Can choose its actions to accomplish it's goals.

Rational intelligence leads to a formulation of intelligence as problem solving and planning.

## **Planning and Problem Solving**

Planning: The search for a sequence of actions leading to a goal.

Rationality leads to a formulation of intelligence as planning Rational intelligence is formalized using a Problem space.

A problem space is defined as

- 1) A set of states {U},
- 2) A set of operators for changing states {A} (Actions).

```
A problem is \{U\}, \{A\} plus
an initial state i \in \{U\}
a set of Goal States \{G\} \subset \{U\}
```

Planning as Search Lesson 3

A plan creates a sequence of actions  $A_1, A_2, A_3, A_4,...$  that lead from the state S to one of the states  $g \in \{G\}$ 

States: A state, s, is a "partial" description of the real universe.

A state is defined as a conjunction of predicates (Truth functions) based on measured (observed) values. The measured values are called "observations".

### Examples:

Mobile Robotics: Near(x, y, t)

Blocks World: On Table (A)  $\land$  On (A, B)  $\land$  HandEmpty

#### **Blocks World**

Blocks world is an abstract, toy world for exploring problems. Blocks world is a "Closed" world. It has a finite number of states.

Blocks world is composed of a finite number of blocks in a finite number of states.

Blocks world is composed of:

- A set of blocks
- An agent that can act on blocks to change their state

#### Classic Definitions:

- 1) A universe composed of a set of cubic blocks and a table
- 2) Blocks are mobile, the table is immobile
- 3) The agent is a mobile hand,
- 4) A block can sit on a table, on another block, or in the hand.
- 5) There cannot be more than one block on another block
- 6) The table is large enough for all blocks to be on the table.
- 7) The hand can move only one block at a time.

The state of the universe is formalized using first order predicates.

Blocks are represented by Capital Letters {A, B, C, ...}

Variables (lower case letters) can represent sets of blocks

This are specified by Quantizers: for-all  $x (\forall x:)$ , There-exists  $x: (\exists y:)$ 

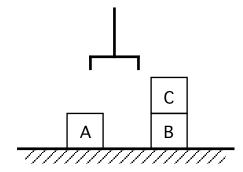
#### Predicates:

```
On(x, y) Block x is on Block y.
OnTable(x) Block x is on the Table.
Held(x) Block x is in the hand.
Free(x) F(x) No block is On x:
```

 $\neg \exists y : (On(y, x)) \text{ or } \forall y : (\neg On(y, x))$ 

HandFree The hand is empty, or  $\neg \exists x (H(x))$ 

#### For example:



HandFree  $\land$  OnTable(A)  $\land$  OnTable(B)  $\land$  On(C, B)  $\land$  Free(C)  $\land$  Free (A)

#### Actions:

Actions are state change operators. Actions are atomic.

Nilsson proposed to formalize actions with STRIPS: (Stanford Research Institute Problem Solver) (1971).

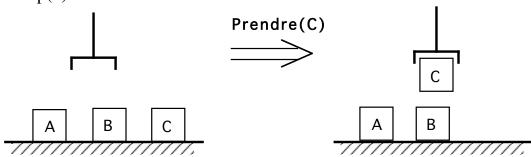
Principle: explicitly list all state changes.

Action: Name(Variables)

Precondition: Must be true for the action to operate

Retract: rendered false by the action Add: rendered true by the action.





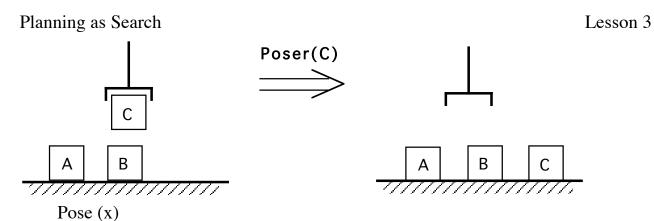
Grasp(x)

Precondition: HandFree  $\land$  Free(x)  $\land$  OnTable(x)

Retract: HandFree  $\land$  Free(x)  $\land$  OnTable(x)

Add: Held(x)

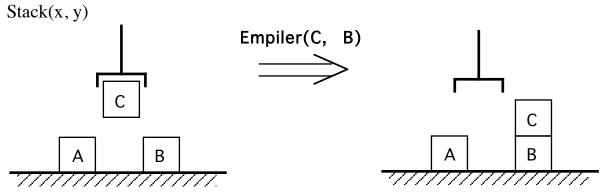
Pose(x)



Precondition: Held(x)

Retract: Held(x)

Add: HandFree  $\land$  Free(x)  $\land$  OnTable(x)

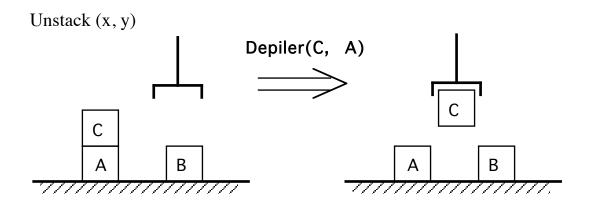


Stack (x, y)

Precondition:  $Held(x) \land Free(y)$ 

Retract:  $Held(x) \wedge Free(y)$ 

Add: Free(x)  $\land$  On(x, y)  $\land$  HandFree



Unstack(x, y)

Precondition: Free(x)  $\land$  On(x, y)  $\land$  HandFree

Retract: Free(x)  $\land$  On(x, y)  $\land$  HandFree

Add:  $Held(x) \wedge Free(y)$ 

Planning as Search Lesson 3

Question: Why do we need Pose(x). Is not Stack(x, table) equivalent?

Response: If we execute Stack(x, table) the predicate Free(table) is not true.

## **Planning as Search:**

```
A problem is defined by a universe, {U}, an initial state, i A set of Goal states, {G}.
```

Planning is the generation of a sequence of actions to transform i to a state  $g \in \{G\}$ 

The "paradigm" for planning is "Generate and Test".

Given a current state, s

- 1) Generate all neighbor states {N} reachable via 1 action.
- 2) For each  $n \in \{N\}$  test if  $n \in \{G\}$ . If yes, exit
- 3) Select a next state,  $s \in \{N\}$  and loop.

Planning requires search over a graph for a path.

A taxonomy of graph search algorithms includes the following

- 1) Depth first search
- 2) Breadth first search
- 3) Heuristic Search
- 4) Hierarchical Search

The first three are unified within the GRAPHSEARCH algorithm of Nilsson.

Graph searching has exponential algorithm complexity. "knowledge" can be used to reduce the complexity.